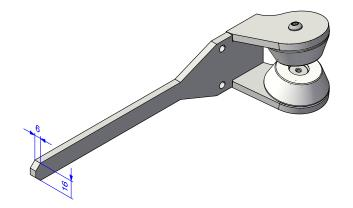
Baytex have now made it even easier to install our Clipframe and Alispan with our Baytex Keder Feeder. using the Keder Feeder means an increased ease and speed of installation and a notable decrease in the wear and tear on the marquee keder.

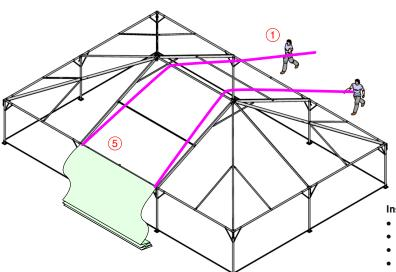


Keder Feeder - Clipframe

for use in Baytex Clipframe Mk2 and TS 50mm x 127mm Channel Tube 50mm x 66mm Channel Tube Lite 50mm x 83mm 4 Track Lite

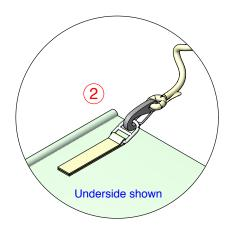
Keder Feeder - Alispan

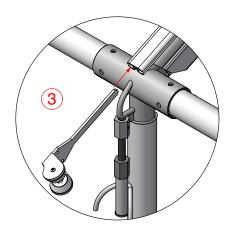
for use in Baytex Alispan 69mm x 187mm Beam

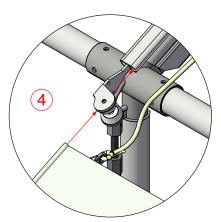


Instructions

- Throw pull over ropes across
- Attach pull over ropes to Roof 'D'
- Fit Keder Feeders
- Engage Keder in Rafter Extrusion feed through Keder Feeder
- Pull Panel Evenly







Keder Feeder Instructions

